

FMTD65-B, FMTD65-A

Forbes Marshall Thermodynamic Trap with Blowdown Valve and/or Anti-Airbinding Disc

Description

The Forbes Marshall Thermodynamic Trap with blowdown valve, FMTD65-B, is a mainline thermodynamic trap with inbuilt strainer screen and unique three port design. The three port design ensures parallel lifting of the disc and no wear and tear due to uneven seating of the disc enhancing the life of the trap. Integral blowdown valve allows online cleaning of strainer screen. Typical applications include main distribution headers, tube line inlets etc.

During start up air is trapped in the control chamber of the trap. Being air, it cannot condense and hence the pressure will not drop. This causes the trap to fail in closed condition. FMTD65-A is specially designed to overcome this air binding problem. It is a trap with a 0.8 mm perforations stainless steel screen and a special anti-air binding disc.

Sizes and Connections

DN 15 and DN 20

Screwed BSPT/NPT/BSP and socket weld ends with blowdown valve.

Available with Class -150, 300 and 600 weld on flanges on request.

Available with IBR certificate.

Limiting Conditions

PMO: Max. Operating Pressure in bar g

TMO: Max Operating Temperature in °C

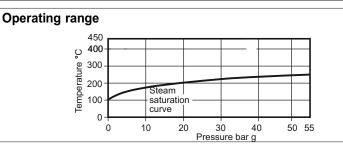
Parameter	Screwed end	Socket Weld end
PMO	31.5	55.0
TMO FMTD65-B	400	400
TMO FMTD65-A	255	255
Hydraulic test	63.0	110.0

PMOB-Max. Operating back pressure on outlet should not exceed 80% of inlet pressure.

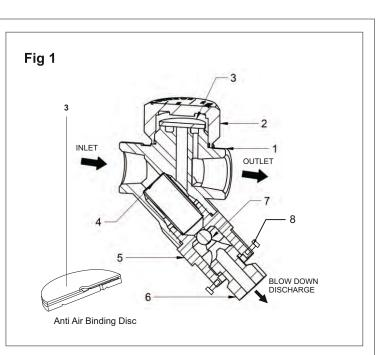
FMTD65-B

Min. inlet pressure for satisfactory operation: 0.25 bar g FMTD65-A

Min. inlet pressure for satisfactory operation: 0.8 bar gMin. Operating Temperature: 0 °C



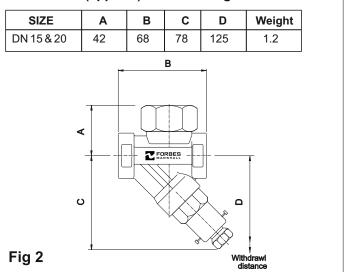




Material

Sr No	Part	Material	Standard
1	Body	Stainless Steel	ASTM A 743 Gr. CA 40
2	Сар	Stainless Steel	Bs3146 ANC2
3	Disc	Stainless Steel	ASTM A 240 SS 420
4	Screen	Stainless Steel	ASTM A 240 Type 304
5	Blowdown Cap	Stainless Steel	ASTM A276 SS 420
6	Blowdown Screw	Stainless Steel	ASTM A276 SS 304
7	Blowdown Valve	Stainless Steel	AISI 440B
8	Screw	Stainless Steel	SS 304

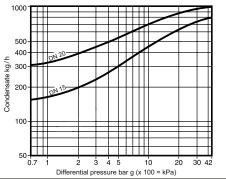
Dimensions (approx.) in mm and kg



Salient Features

- 1.Complete stainless steel construction ensures better mechanical and corrosion resistant properties.
- 2. The seat is hardened by induction hardening process to about 50 Rc to enable withstand continuous water hammering.
- 3. The seat is an integral part of the body, and eliminates leakage prone joints and gaskets.
- 4.Condensate entry below the disc concentric to disc and seat, ensures clean and parallel lift of disc with reference to seat, eliminating any localized uneven wear and tear.
- 5.An inbuilt strainer screen of adequate large area ensures long and trouble free operation.
- 6. Three port design ensures proper lifting and seating of the disc and results in uniform wear, enhancing life of the steam trap.
- 7.Integral blowdown valve facilitates on line cleaning of strainer screen.

Capacity Chart



Installation

Preferably on horizontal pipe line, can be fitted on the position if unavoidable.

Operation of Blowdown Valve

Warning: Note the blow down discharge as shown in Fig. 1 & ensure adequate safety precautions are taken when opening the blow down valve to atmosphere. Hand protection is a must.

The blowdown valve has a screw (6) which can be unscrewed with a 19 mm A/F spanner to discharge the contents of the strainer screen. Two screws prevent disengagement of the blowdown screw from the blowdown cap.

How To Order

Example: 1 No. DN 15 Forbes Marshall Thermodynamic Trap with blowdown valve FMTD65-B with screwed BSPT connections.

Optional extras

ISOTUB: An insulating cover on the cap prevents the trap being unduly influenced by excessive heat loss, such as when subjected to low outside temperature, wind, rain etc.

Available Spares

The parts shown in Fig. 3 are available as spares.

Disc and screen kit for FMTD65-B	A+B
Disc and screen kit for FMTD65-A (with anti-air-binding disc and Screen)	C+D
Blow down valve	E



Forbes Marshall Krohne Marshall Forbes Marshall Arca Codel International Forbes Solar Forbes Vyncke Forbes Marshall Steam Systems Opp 106th Milestone Bombay Poona Road Kasarwadi, Pune - 411 034. INDIA Tel : 91(0)20-27145595, 39858555 Fax : 91(0)20-27147413

Email : seg@forbesmarshall.com, ccmidc@forbesmarshall.com

a position ifdistortion of the cap. If the disc and the body seating faces are
only slightly worn they can be refaced by lapping individually on
a flat surface plate. A figure of eight motion and fine aluminum
oxide lapping slurry gives the best results.Fig. 1 &
opening the
must.If the wear is beyond rectification by simple lapping, the seating
faces on the body must be ground flat and then lapped and the
disc replaces by a new one. The total amount of metal removed
in this user should not available.

How to Service

Item

2

5

in this way should not exceed 0.25 micron. Alternatively, customers may prefer to take advantage of our reconditioned trap scheme which allows this work to be done to original production standards.

When re-assembling, place the disc with the grooved side in contact with body seating face and screw on cap. No gasket is required but a suitable high temperature anti-seize grease should be applied to the threads.

How to clean or replace strainer

Periodical blow down will remove debris within strainer screen. However removal and cleaning /replacing of strainer screen is necessary on occasions. Unscrew blowdown valve assembly, with drawn screen and clean, or if damaged replace with new one. Put the screen into the cap and tighten the blowdown valve with suitable torque.

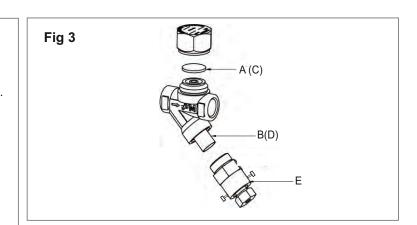
No gasket is required but a suitable high temperature anti-seize grease should be applied to the threads.

B-85, Phase II, Chakan Indl Area Sawardari, Chakan, Tal. Khed Dist. Pune - 410 501. INDIA Tel : 91(0)2135-393400 A-34/35, MIDC H Block Pimpri, Pune - 411 018. INDIA. Tel : 91(0)20-27442020, 39851199 Fax : 91(0)20-27442040

CIN No.: U28996PN1985PTC037806 www.forbesmarshall.com

© All rights reserved. Any reproduction or distribution in part or as a whole without written permission of Forbes Marshall Pvt Ltd, its associate companies or its subsidiaries ("FM Group") is prohibited.

Information, designs or specifications in this document are subject to change without notice. Responsibility for suitability, selection, installation, use, operation or maintenance of the product(s) rests solely with the purchaser and/or user. The contents of this document are presented for informational purposes only. FM Group disclaims liabilities or losses that may be incurred as a consequence of the use of this information.



Or

mm

 $(\bigcirc$

42

32

Always order spares by using the description given under

Marshall Thermodynamic Trap with blowdown valve FMTD65-B.

Remove isotub if fitted and unscrew cap using spanner. Do not

use Stillsons or any similar type of wrench which may cause

'Available Spares' and state the size and type of trap. **Example:** Disc and strainer screen kit for DN 15 Forbes

M35

M28

Nm

180-200

170-190

Recommended Tightning Torques

Blowdown Cap

Part

Cap

How to Order Spares

DOC# FMSS/0317/TIS-FMTD65-B_FMTD65-A/R1